

# San Onofre Nuclear Generating Station

- San Onofre Nuclear Generating Station (SONGS) Units 2 & 3 have been safely serving California customers since 1983
  - SONGS Unit 1 served customers from 1968-1992

#### SONGS:

- serves 1.4 million customers
- economic contributor to state
- avoids 6 10 million metric tons (carbon dioxide-equivalent) every year
  - Equivalent to removing 1.2 2.0 Million passenger cars/year
- facilitates grid stability and import capabilities
- clean, cost-effective source of electricity



# **SONGS' Seismic Design**

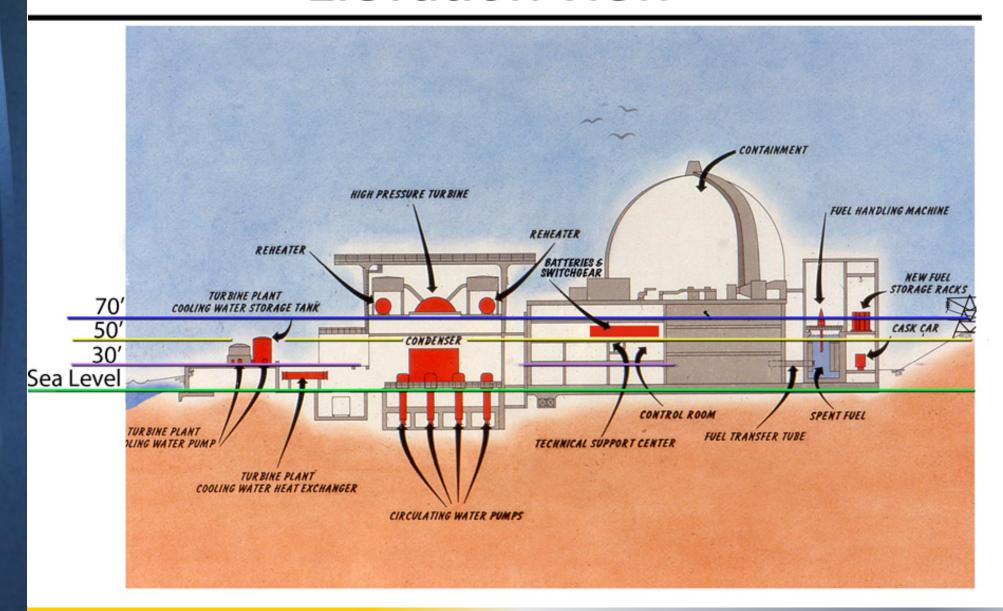
- NRC requires that plants must be designed to withstand the effects of natural phenomena including earthquakes, tornadoes, hurricanes, floods, and tsunamis that could credibly occur near the plant's location
- Seismic design of SONGS is robust
  - based on extensive studies prior to initial construction with periodic updates that evaluate recent scientific data
  - designed to a peak ground acceleration value of 0.67g
  - safety-related structures, systems and components (SSC) must remain functional to maintain the safety of the reactor and prevent release of radioactive material off-site
- On-going Seismic Program
  - periodic evaluations of new information on seismic and tsunami hazards
  - utilizes input from academia, research, and geotechnical professionals
  - independently reviewed by external experts

# SONGS' Tsunami Seawall Design



- Seawall has a height of 30 feet
  - model assumed a vertical displacement of a local fault system to generate the tsunami
    - Not credible given the fault system is strikeslip
  - also assumed simultaneous high tide, storm surge, and storm waves

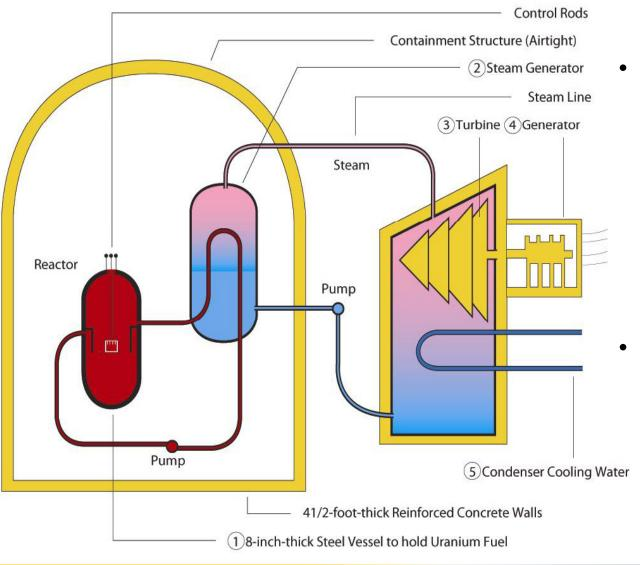
### **Elevation View**



## **Seismic and Tsunami Studies**

Through early 1980s	Deterministic Analysis – extensive geotechnical studies
1995	Probabilistic Seismic Hazard Analysis
2001	Probabilistic Seismic Hazard Analysis – follow-up study
2010 – 2011	Probabilistic Seismic Hazard Analysis – follow-up study
	Evaluated "Tsunami Inundation Map for Emergency Planning" Evaluating Probabilistic Tsunami Hazard Analysis – mid-2011
Future work	<ul> <li>Source Characterization:</li> <li>Additional GPS and seismic monitoring</li> <li>2D/3D reflective mapping</li> <li>Data re-processing and re-analyzing using modern techniques</li> <li>Seismic source workshops</li> <li>Ground Motion:</li> <li>Site specific characterization and site response analysis</li> <li>Probabilistic Seismic Hazard Analysis</li> </ul>

### **SONGS Heat Removal**



- Critical Function:
  maintain heat
  removal from the
  nuclear fuel
  - Steam generator heat removal
  - Emergency core cooling
  - Redundancy by design

# **Dedicated Water Supplies**

- On-site
  - 3 million gallons in seismically qualified tanks
  - 5.3 million gallons total (seismic + non-seismic)





- Two redundant trains: electrical pumps, valves, and pipes
- One steam-driven pump for heat removal through the steam generators

# **Emergency Electrical Supplies**





- 2 emergency diesel generators/unit
- Ability to cross-connect: only 1 emergency diesel generator needed
- 5000 KW each
- 30 ft elevation, building withstands seismic and flooding
- 7 day supply of diesel fuel
- Subsurface vaults, built to withstand seismic and flooding





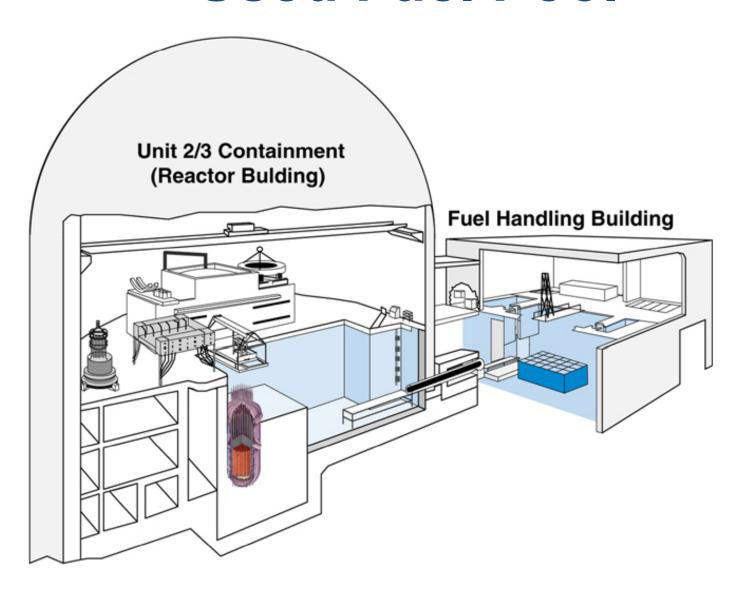


Switchgear Room



- Emergency batteries and switch gears
- 50 ft elevation, building withstands seismic and flooding

## **Used Fuel Pool**




# **Used Fuel Storage**


#### 3421 used fuel assemblies are safely stored on site

- Used Fuel Pool (~1200 assemblies per pool)
  - Seismically designed reinforced concrete structure
  - Stainless steel plate liner
  - >23 ft of borated water over used fuel assemblies
  - Emergency replacement water on-site capability
- Dry Cask Storage (~970 assemblies)
  - Used fuel assemblies are stored in stainless steel canisters and housed in robust reinforced concrete structures
  - Capability to withstand flood and seismic conditions

## **Used Fuel Pool**



- Designed to hold used fuel safely and securely
- Top of used fuel assemblies are at ~ 30 ft
- Water depth is ~ 55 ft
- One engineered pool per reactor



## **Used Fuel Transfer and Storage**





- Used fuel assemblies are transferred to robust steel canisters once they have cooled to acceptable levels in the used fuel pool
- Canisters are drained and filled with helium before being sealed
- Sealed canisters are transferred to the secure dry cask storage facility for monitoring and management

## **Byproducts are Carefully Managed**



- Used fuel is:
  - strictly regulated by the NRC
  - safely, securely, and economically stored on-site
    - Initially in used fuel pool
    - Later, in dry cask storage facility
    - Room for storage of all used fuel
- On-site dry cask storage is an interim solution that allows informed planning for long-term safe disposition of used fuel
- Broad consensus that a geologic repository is the appropriate approach for permanent disposition and isolation of used fuel

# Severe and Extreme Accident Response

- B.5B Mitigation Strategies Actions to address extensive plant damage, which include:
  - Use of firewater and portable pump (fire truck or skid pumps) to feed steam generators, replace used fuel pool water, or flood containment
  - Depressurizing steam generators using atmospheric dump valves
  - Command and control in the event of loss of control room
  - Manual operation of steam-driven pump without electrical power
- Severe Accident Management Guidelines Actions to address malfunctions beyond design conditions, even core melt, which include:
  - Depressurizing the reactor coolant system
  - Reducing containment hydrogen and control flammability
  - Mitigating fission product releases, regardless of core conditions
  - Providing cooling water into reactor cooling system and steam generators

# Additional Organizational Capabilities

#### Onsite Fire Department

- Minimum of 5 personnel on site 24/7, typically 6-7
- 2 Fire Engines, one pumper and one 75-ft aerial ladder truck
- Hazardous materials response capability with staff of 7
  - Mutual aid from San Diego and Marine Corps

#### Recurring Emergency Preparedness Training

- 4 Emergency Response Organization teams
- Dedicated on-site and off-site Emergency Response Facilities
- Periodic table top and full-scope drills (minimum of 4 annually)

### **Current Performance**

- SCE is committed to
  - Maintain and strengthen the environment for employees to raise concerns
  - Full compliance with all company and regulatory standards
  - Continuous progress toward excellence
- NRC concluded in their annual review that SONGS 2 & 3 were operated in a manner that preserved public health and safety and met all cornerstone objectives
  - Resolved issues
    - NRC problem identification and resolution cross-cutting issue
    - NRC Confirmatory Order
    - NRC loose battery connections white finding
  - Remaining issues
    - NRC human performance cross-cutting issue
    - NRC chilling effects letter

# Summary

- Seismic Event Design Readiness
  - Fault systems offshore in the vicinity of SONGS are strike-slip, not a significant tsunami source
  - Critical equipment is located at elevations above the maximum credible tsunami wave height for San Onofre
  - SONGS has robust and redundant emergency back-up power capabilities
  - SCE stores 5.3 million gallons of water on-site, 3 million of which is in seismically qualified tanks that can provide replacement cooling
- Response Readiness
  - SCE has reconfirmed the capability and resources to respond to "beyond design basis" events
- SCE is committed to learning from the Fukushima Daiichi accident and to identify additional actions that can be taken to further enhance our readiness for severe accidents